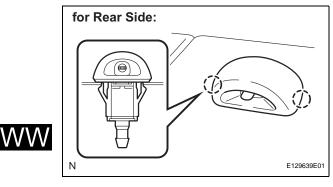


REMOVAL

1. REMOVE FRONT WASHER NOZZLE HINT:

Use the same procedure as for the opposite side.

- (a) Disconnect the washer hose.
- (b) Using a screwdriver with its tip wrapped in protective tape, remove the washer nozzle.
- 2. REMOVE NO.1 REAR SPOILER COVER (w/ Rear Wiper) (See page ED-50)
- 3. REMOVE REAR WASHER NOZZLE (w/ Rear Wiper)
 - (a) Disconnect the washer hose.
 - (b) Using a screwdriver with its tip wrapped in protective tape, remove the washer nozzle.



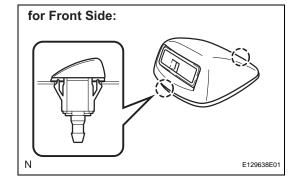
INSTALLATION

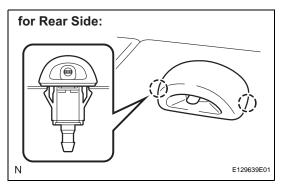
1. INSTALL FRONT WASHER NOZZLE

HINT:

Use the same procedure as for the opposite side.

- (a) Connect the washer hose.
- (b) Install the washer nozzle.





- 2. INSTALL REAR WASHER NOZZLE (w/ Rear Wiper)
 - (a) Connect the washer hose.
 - (b) Install the washer nozzle.
- 3. INSTALL NO.1 REAR SPOILER COVER (w/ Rear Wiper) (See page ED-55)

